The 80s: The Most 80s Hair Style For Your Best Look And Character

The 1980s were a time of excess, and hair was no exception. Big, bold, and often teased to the heavens, 80s hair was a statement of individuality and rebellion. Whether you were a rocker, a new wave fan, or a preppy, there was an 80s hairstyle to match your personality.

In this book, we'll take a look at some of the most iconic 80s hairstyles, including the mullet, the perm, the pixie cut, and the Flock of Seagulls. We'll also provide step-by-step instructions on how to create these looks yourself, so you can rock the perfect 80s hair for any occasion.



"The 80s", The Most 80s Hair Style for Your Best Look and Character by Wes Sanders

★★★★★ 5 out of 5

Language : English

File size : 12897 KB

Text-to-Speech : Enabled

Enhanced typesetting : Enabled


Print length : 86 pages

Lending : Enabled

Screen Reader : Supported




The Mullet



The mullet is perhaps the most iconic 80s hairstyle. It's characterized by short hair on the top and sides, and long hair in the back. Mullets were popular among both men and women, and they were often styled with a lot of teasing and hairspray.

To create a mullet, start by cutting the hair on the top and sides to a short length. Then, grow out the hair in the back and style it with a lot of teasing and hairspray. You can also add some highlights or lowlights to give your mullet a more modern look.

The Perm



The perm was another popular 80s hairstyle. It's characterized by curly or wavy hair that's been chemically treated. Perms were popular among both men and women, and they were often styled with a lot of volume and bounce.

To create a perm, you'll need to go to a salon and have your hair treated with a chemical solution. The solution will break down the bonds in your

hair, allowing it to be curled or waved. Once your hair has been permed, you can style it with a variety of products to achieve the desired look.

The Pixie Cut



The pixie cut is a short, layered haircut that's often worn by women. It's characterized by short hair on the sides and back, and longer hair on the

top. Pixie cuts were popular in the 80s among both women and men, and they were often styled with a lot of volume and texture.

To create a pixie cut, start by cutting the hair on the sides and back to a short length. Then, layer the hair on the top to create volume and texture. You can also add some highlights or lowlights to give your pixie cut a more modern look.

The Flock of Seagulls



The Flock of Seagulls is a type of haircut that was popular in the 80s among men. It's characterized by short, spiky hair on the top, and longer hair on the sides and back. Flock of Seagulls haircuts were often styled with a lot of gel or mousse, and they were often worn with a headband or bandana.

To create a Flock of Seagulls haircut, start by cutting the hair on the top to a short length. Then, spike the hair up with a gel or mousse. You can also add some longer hair on the sides and back, and style it with a headband or bandana.

The 80s were a time of big hair, and these are just a few of the most iconic 80s hairstyles. With the help of this book, you can recreate these classic looks yourself and rock the perfect 80s hair for any occasion.

So what are you waiting for? Grab a copy of The 80s: The Most 80s Hair Style For Your Best Look And Character today and start rocking the perfect 80s hair!



"The 80s", The Most 80s Hair Style for Your Best Look and Character by Wes Sanders


★ ★ ★ ★ ★ 5 out of 5
Language : English
File size : 12897 KB
Text-to-Speech : Enabled
Enhanced typesetting: Enabled
Print length : 86 pages
Lending : Enabled
Screen Reader : Supported





Toradora Light Novel Vol Yuyuko Takemiya

By Yuyuko Takemiya Step into the heartwarming and hilarious world of Toradora Light Novel Vol...



Love Me Better, Love Me Right: A Journey of Self-Discovery and Healing

Unveiling the Profound Power of Emotional Intelligence for a Fulfilling Life Embark on a Transformative Odyssey to Unlock Your Emotional Potential In this captivating...