
Step by Step Guide to Getting Qualified, Nominated, and Appointed

Getting a government job can be a competitive process. But with the right preparation, you can increase your chances of getting qualified, nominated, and appointed to the position you want.



How to Get Into a Military Service Academy: A Step-by-Step Guide to Getting Qualified, Nominated, and

Appointed by Alyxandra Harvey

★★★★★ 4.8 out of 5
Language : English
File size : 1111 KB
Text-to-Speech : Enabled
Screen Reader : Supported
Enhanced typesetting : Enabled
Word Wise : Enabled

Print length



: 194 pages

This guide will provide you with a step-by-step roadmap to help you through the process. We'll cover everything from finding the right job to preparing your application to interviewing for the position.

Step 1: Find the Right Job

The first step is to find a government job that you're qualified for. You can search for jobs on the websites of federal, state, and local government agencies. You can also find job listings in newspapers and magazines.

When you're looking for a job, it's important to keep your skills and experience in mind. You should also consider your career goals. What type of job do you want? What level of responsibility do you want?

Once you've found a few jobs that you're interested in, it's time to start preparing your application.

Step 2: Prepare Your Application

Your application is your chance to make a good impression on the hiring manager. It's important to take the time to prepare a well-written and error-free application.

Your application should include the following information:

* Your contact information * Your educational background * Your work experience * Your skills and abilities * Your accomplishments * Your references

You should also tailor your application to each job you apply for. Be sure to highlight the skills and experience that are most relevant to the position.

Step 3: Submit Your Application

Once you've prepared your application, it's time to submit it to the hiring manager. You can submit your application online, by mail, or in person.

If you're submitting your application online, be sure to follow the instructions carefully. You may need to create an account or upload your application materials.

If you're submitting your application by mail, be sure to include a cover letter and a self-addressed stamped envelope.

If you're submitting your application in person, be sure to dress professionally and arrive on time.

Step 4: The Interview

If you're selected for an interview, it's important to prepare in advance. You should research the position and the agency. You should also practice answering common interview questions.

During the interview, be yourself and be honest. Answer the questions thoughtfully and concisely. Be sure to ask the interviewer questions about the position and the agency.

Step 5: The Nomination

If you're successful in the interview, you may be nominated for the position. The nomination process varies depending on the agency. In some cases, the hiring manager will make the nomination. In other cases, the nomination will be made by a panel of experts.


Step 6: The Appointment

If you're nominated for the position, you may be appointed by the President, a governor, or another appointing authority. The appointment process can take several months.

Once you're appointed, you'll be able to start your new government job.

Getting qualified, nominated, and appointed to a government job can be a challenging process. But with the right preparation, you can increase your chances of success.

This guide has provided you with a step-by-step roadmap to help you through the process. By following the steps in this guide, you can increase your chances of getting the government job you want.



How to Get Into a Military Service Academy: A Step-by-Step Guide to Getting Qualified, Nominated, and

Appointed by Alyxandra Harvey

★ ★ ★ ★ ★ 4.8 out of 5 Language : English File size : 1111 KB Text-to-Speech : Enabled Screen Reader : Supported Enhanced typesetting: Enabled Word Wise : Enabled : 194 pages


Print length





Toradora Light Novel Vol Yuyuko Takemiya

By Yuyuko Takemiya Step into the heartwarming and hilarious world of Toradora Light Novel Vol...



Love Me Better, Love Me Right: A Journey of Self-Discovery and Healing

Unveiling the Profound Power of Emotional Intelligence for a Fulfilling Life Embark on a Transformative Odyssey to Unlock Your Emotional Potential In this captivating...